Daan Kneppers



Green Works is a grower of young planting material for the proffesional cultivation of peonies, cut flowers and pot plants







Agapanthus Summer Love

- Available in Blue and White
- Continue flowering for whole summer
- Produces masses of flowers
- Propagated by tissue culture
- Virus free stock
- Breeding by Green Works







CannaSol™

Compact Long blooming time Large color range

Compact Lange bloeitijd Veel kleur variaties Virus free / from tissue culture Virus vrij / van weefselkweek



CannaSol

- Available in wide range of colors
- Green and dark colored foliage
- Flowers selfcleaning
- Continue flowering for whole summer
- Compact growing habit
- Propagated by tissue culture
- Virus free stock
- Breeding by Green Works





Green Works Ranunculus Butterfly and Romance type





Green Works Ranunculus;

- Wide range of colors and flower type
- Long vaselife
- Grown in our greenhouse in Holland and Portugal
- Propagated by tissue culture
- **Virus free stock**
- Offer dry and pre-sprouted bulbs
- Good size bulbs



Ranunculus Butterfly Ariadne





Many flowers per stem





Artemis

Dione







Europe

Hera







Hades

Helios







Isis

Litai







Lycia

Minoan







Phytalos

Theseus







Butterfly type pinch first flower






Ran. Butterfly harvest stage





Ranunculus Romance







Courchevel

Maillane







Get Lucky

Odon









Rosy Cheeks







Quimper

St. Tropez







Start from tissue culture plants in greenhouse







Butterfly 9 bulbs per meter Romance 18 bulbbs per meter





In plastic tunnel on beds, 4 rows





In plastic tunnel on ridges



Plastic tunnel ready to harvest



Trial greenhouse in Holland





Ranunculus Butterfly in pots





Ranunculus Butterfly in Green Works Breeding & Young Plants landscape





Ranunculus Butterfly & Romance beautifull flowers with excellent vase life.

Trendy flowers fit in todays style



























Green Works Peonies



Each year an extended catalog with proffesional pictures and description



We grow all our Peonies in Limburg (southern part of Holland)



Breeding & Young Plants







































Green Works Peonies;



- 2 year crop, young healty roots
- Dutch grown from our own fields
- Grown on sandy soil
- We do not harvest flowers from our fields
- Checked 3 times in the field for viruses and true to name
- **■** Free from nematode
- Free of perennial weeds
- Good size roots

Green Works Care;



Green Works treats planting stock of Peony with Green Works Care the benefits are:

- No damage caused by warm water treatments
- Because the treatment is carried out in-house the plants are less dehydrated
- Special preventive treatment against root knot nematodes and leaf nematodes
- Plants retain more content and vigor
- Plant grows better in the first year
- More flowers in the second year

Green Works support;



- Nieuwsletter via e-mail 5-6 x per year
- Extensieve website
- Personal visits or support via WhatsApp / WeChatt
- ■Professional advise via e-mail
- ■Peony flowershows wk. 23 & 24
- Peony trial garden
- Assortment & growing advise



Green Works trial garden; Planted more than 300 varieties







preparation peony:



- Make sure there is enough water for irrigation
- Spend enough time planting, you only plant once
- Plant deep enough
- Make sure there is proper drainage (especially in winter)
- Make sure you have enough natural cooling



Different soil types have different requirements









Peonies on clay soil



Why plant 3-5 eye instead of 2-3 eye peony plant:

Year	2-3 eye	3-5 eye
Planting fall 2019		
Spring 2020	0	0
Spring 2021	0	3
Spring 2022	4	7
Spring 2023	6	8
Spring 2024	7	9
Spring 2025	7	9
Spring 2026	8	9
Total flower stems	32	45

Breeding & Young Plants

Flower development peony:

- First year after planting peony flower is never of mature size. Sometimes a double variety flowers even single.
- 2nd year after planting flower becomes larger and more mature but still not full size yet.
- 3rd year after planting Peony flower becomes mature.
- Flower development depends om soil condition, fertilizing and level of moisture

Non-flowering mostly due to lack of water





Drip irrigation most effective







Disease and growing problems in Peonies;

Weed control:



Winter; Kerb or Stomp 2 L./Ha

(Never spray in rain)

Spring / Summer;

AZ500 0,2L/ Ha. & Squal 0,5%

(Spray with hood between plants / rows)

Over foliage: Coltix with oil-H In fall; Basta

Make sure you plant Peony deep enough





Herbicide damage







Herbicide damage of winter spray





Botrytis control apply Collis in spring















Botrytis damage









In spring when growing spray every 5 days against botrytis with;

Teldor, Kenbyo,
Luna-privilege, Signum and
Switch

(change between type)
(do not spray for 2 days after night frost)

Leaf nematode Botrytis







Leaf nematode



Leaf Nematode



- Keep parcel free from weeds
- Remove the dried out flower buds
- Spray with Vertimec Gold three times in summer at night when foliage is wet with dew, at this time the nematode will be at survice of the leafs
- Cut back the plants around the middle of August and discard the plant rests, only during dry weather.



Virus in Peony





left: Botrytis, right Cladosporium



Leafspot (Cladosporium)

Preventive spraying:

Daconil, Flint, Ortiva or Switch (change between type)

Spray in morning so that plants will not be wet during night





Fertilizing for Peony

- Always take soil sample
- Average need for peony;


-N 150 Kg / ha

-Phosphate 100 kg / ha

-Kali 225 kg / ha

-Magnesium 100 kg / ha

Micro elements for Peony





Fall Peony care;

- Remove all old foliage in fall
- Cut stems to about 10 cm. above the soil
- Spray Copper after removing foliage in fall

Most important is to have no weeds (summer and winter) and work clean.

Than you will have least amount of problems



Peony cut flowers are produced worldwide in areas with enough cold;

Israël / Morocco
Italy / France
Netherlands
USA / Canada
China / Japan / Korea
Chili / New-Zealand



To extend flowering season of Peonies following options;

Heated greenhouse
Cold greenhouse
Plastic tunnel
Outside
Storing in cooler



Peonies in greenhouse heated or cold, have cold requirement of minimum temperature of 5

degrees C. or colder





Peonies in plastic tunnel (open sides)



Breeding & Young Plants

Peonies outside production



Breeding & Young Plants



Peonies stored in cooler











Peony Sarah Bernhardt



Peony Sarah Bernhardt cut exact right





Peony Duchesse de Nemours



Peony in correct cutting stage



Breeding & Young Plants

Right cutting stage is essential for good market



Plant Peonies based on assortment and use.

Not every variety is suitable for every use.



Itoh Peonies







Itoh Peony (Intersectional peony)

- Excellent Peony for the garden
- Less suitable for cutflower, shorter vaselife
- Above ground as Tree Peony, under ground as lactiflora Peony
- Flowers of itoh peony have a lot of variation in color and shape even on one plant



Patio Peony





Peony for pots







Do not forget "old" varieties

Alexander Fleming (<1950)

Duchesse de Sarah Nemours (1856) Bernhardt (1906)











Do not forget "old" varieties

Festiva Maxima Mons. Jules Elie Shirley Temple



Angel Cheeks










Pillow Talk

Nick Shaylor







Coral Sunset



Coral Charm





Brother Chuck

Lemon Chiffon







Florance Nicholls









Bridal Shower

Moon over Barrington Green Works







Class Act

Bowl of Cream







Command Performance

Belgravia









Find the differences?

Christmas Velvet Diana Parks Red Charm







Different varieties have different requirements

Green Works flower trials



For best results use Flowerfood





Green Works trial garden; Planted more than 300 variaties







Green Works flower shows







Green Works flower shows week. 23 & 24





Green Works flower shows





People who make it work Breeding & Young Plants



Peony is a beautifull flower with lots of potential BUT

it is essential that growers produce flowers in right cutting stage to continue the succes of the Peony with the consumer.



Thank you for your attention for more information see: www.green-works.nl

